

Online Survey

Since 2019, BeSocial has been conducting a comprehensive survey every two years examining Hungarian teens' online habits – this is the fourth survey.

Survey period: April 2025

Respondent age range: 14 - 25

Sample size: 1,550 participants





Do you use your mobile phone in the following situations?

(Multiple answers allowed)



What channels do you use to stay informed about the world?

(Multiple answers allowed)



- 2. Facebook
- **3.** TikTok
- **4.** YouTube
- **5.** 24.hu
- **6.** Index.hu
- 7. telex.hu
- 8. blikk.hu
- **9.** 444.hu
- 10. Origo.hu
- 11. Reddit
- **12.** hvg.hu
- **13.** Other:



69.47%

69.28%

57.63%

28.85%

27.75% **26.13**%

20.63%

18.11%

17.53% 12.29%

12.10%

9.83%



Do you listen to podcasts?







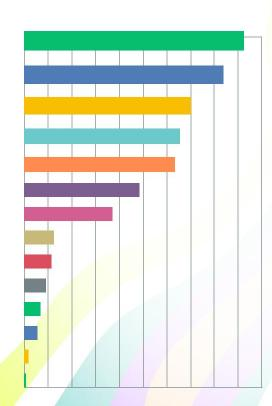




Which platforms do you use daily?

(Multiple answers allowed)

- 2. Instagram 84.26%
- TikTok **3.** 70.52%
- Facebook 66.19%
- 5. YouTube **63.81**%
- Snapchat 48.84%
- **Pinterest 37.81**% 7.
- 8. BeReal 12.65%
- 9. Discord 11.61%
- 10. **Threads** 8.90%
- Reddit 11. 7.03%
- X (Twitter) 12. 5.55%
- 13. LinkedIn 2.19%
- 14. None 0.19%





Which platforms do you post to almost every day?

(Multiple answers allowed)

None	55.05 %	
Instagram	25.58%	
Snapchat	23.32%	
TikTok	9.97%	
BeReal	9.20%	
Facebook	6.22%	
YouTube	1.49%	1
Pinterest	1.17%	
Threads	0.84%	
X (Twitter)	0.39%	
LinkedIn	0.13%	
Reddit	0.13%	



Daily usage

vs. Regular posting

For boys, Discord ranked 6th in daily use, and 68% of them said they don't regularly post on any platform.

1.	Messenger	92.90%	1.	None	55.05%
2.	Instagram	84.26%	2.	Instagram	25.58%
3.	TikTok	I	3.	Snapchat	23.32%
4.	Facebook	66.19%	₹ 4.	TikTok	9.97%
5.	YouTube	63.81%	5.	BeReal	9.20%
6.	Snapchat	48.84%	6.	Facebook	6.22%

If you could only use one social media platform, which one would it be?







How many influencers / celebrities do you follow on Instagram / TikTok / Facebook / YouTube?

More than 30

Between 10 and 30

Just a few, less than 10.

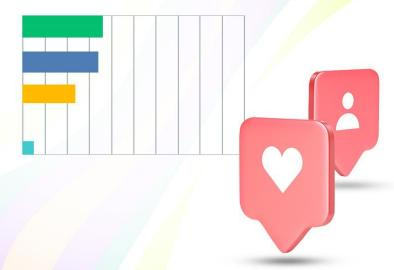
None

36.35%

34.54%

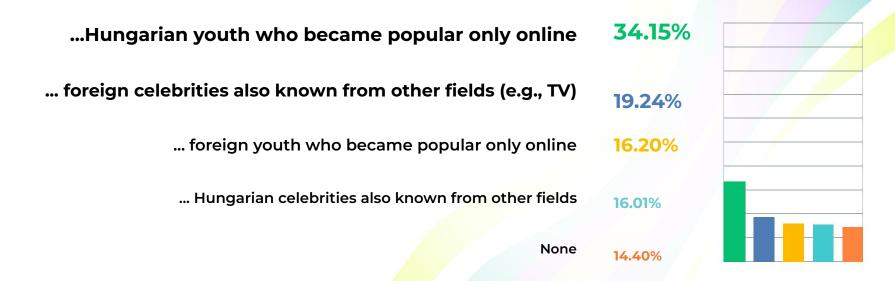
23.93%

5.17%

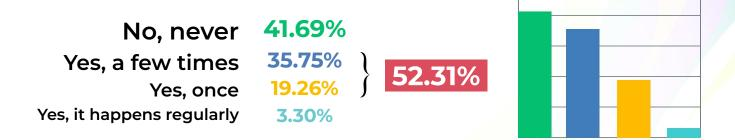




The influencers you follow are typically...



Have you ever tried or bought something because an influencer recommended it?



In the 2023 survey, only 45.8% said they had bought something due to influencer recommendation.



Have you ever tried creating content on any platform with the aim of reaching beyond your friend circle, delivering a message, or creating value?

```
I haven't and don't want to. 41.94%
```

I haven't yet, but I've thought about it. 26.58%

I've tried it once or twice. 23.68%

Yes, I do this regularly. 7.81%

31.49%

Would you like to be famous online, like influencers or YouTubers, TikTokers?

I'd rather not. 41.56%

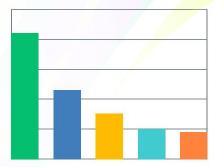
I haven't thought about it. 23.27%

Yes, to be famous and earn money. 15.38%

Yes, to earn a lot of money. 10.28%

Yes, to be recognized and famous.

35.16%




How much do you think a YouTube content creator/ influencer with at least 100,000 subscribers and multiple weekly uploads can earn per month?



* Even those motivated by financial gain underestimated earning potential.

How much do you think an influencer with at least 100,000 followers on Instagram and/or TikTok who posts sponsored content regularly can earn per month?



Teens estimate higher income for Instagram/TikTok influencers than for YouTubers.



Which of the following statements are true for you?

(Multiple answers allowed)

	M V
I've provided false personal information on social media.	49.03%
I've enabled two-factor authentication on my accounts.	
My profiles are public.	40.43%
I have multiple accounts on some platforms, not all with my real name.	38.62%
I have a secret profile only a few people know about, not even family.	36.22%
I change my passwords once or twice a year.	19.99%
My social media account has been hacked before.	13.45%
If someone starts following me, I'm just happy and don't check who they are.	12.48%
None of the above.	10.16%

Among 14–18-year-olds, it's even more common to have multiple profiles (**46.02%**) and secret accounts (**45.66%**).



Have you ever felt harassed on social media?

49.19%

Yes, but only a few times.	37.36 %
Yes, it has happened multiple times.	11.83%
No, never.	50.81%




Have you received messages (on Messenger, Instagram, etc.) from people you don't actually know?

Messages from companies/advertisers don't count.

Yes, but rarely.	50.06%
Yes, frequently.	34.24%
Never	15.70%

84.4%



Has anyone ever asked you for erotic photos via chat?

50.71%

Yes, but I didn't send any.	41.90%
Yes, and I sent some.	8.81%
No, this hasn't happened to me or my friends.	21.24%
No, but I've heard stories about it.	28.04%

Requests for erotic photos are common even under 18: **47.38%** have been asked, 7 out of 10 sent something.



Have you received erotic photos in chat?





Which of the following statements describe you?

(Multiple answers allowed)

I take lots of photos but rarely post them.	68.97%
When I post a photo of myself, I like checking reactions.	58.24%
I send selfies in chats.	51.81%
I take selfies several times a week.	31.37%
I get inspired by others' or influencers' posts / photos and decide I want that too.	30.97%
I use filters/apps to edit my photos.	23.53%
I use filters/editors for selfies.	19.77%
I post selfies on social platforms.	12.40%
I regularly delete posted photos.	12.06%

Are there things you are more comfortable writing in chat than saying in person?

Yes, some things are easier to write.	43.26%
Yes, many things.	31.02%
No, I could say anything I write.	25.71%

74.28%

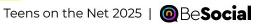


Have you ever done a digital detox, intentionally staying off social media and putting your phone aside?

Yes, I tried it once.	31.95%
Yes, I do it regularly.	18.54%
No, and I don't plan to	20.29%
No, but I've thought about doing it.	29.23%

50.49%

Nearly **80%** of teens feel the need to take a break from online activity.









Which AI tools have you used more than five times?

One in six teens has never used an AI tool.

1.	ChatGPT	81.60%
2.	None	15.17%
3.	Google Gemini	13.94%
4.	DeepL	10.14%
5.	Microsoft Copilot	9.49%

Boys are more experimental with AI:

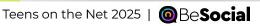
Google Gemini - 25,38% Microsoft Copilot - 19,23% DeepL - 17,31% Suno Al - 16,15% Dall-E - 10,38%

Have you ever used ChatGPT (or another Al tool) to help with schoolwork or homework?

Yes, often.	47.96%
Yes, once or twice.	32.75%
No, and I don't plan to.	14.37%
Not yet, but I'd like to try.	4.92%

80.71%

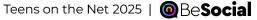
8 out of 10 teens have used AI to do homework.



Have your career plans changed because you realized AI can take over many tasks?

Yes, but the job I want can't be replaced by AI.	24.03%
No, I haven't thought about this.	22.67%
Yes, I'm questioning if my chosen profession will still exist.	20.79%
No need to worry, Al won't take our jobs.	11.46%
I don't even know what I want to be yet.	10.62%
None of the above.	10.43%

One in five teens has questioned their career plans due to Al; one in ten believes Al won't take away jobs.



BeSocial

